

17 W. Courtney Street Dunkirk, NY 14048 716.366.3333

County Population: 134,190

Population for whom poverty status is determined:

Overall

128,236

Population Under 18 28,272

Population 25 & Over 87.781

Population over 65

21,362

Living In Poverty

Individuals

20.0% 25,617

Children (Under 18)

31.2% 8,812

Adults 25+

13.7% 12,052

Senior Citizens 65+

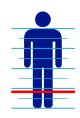
7.8% 1.666

Chautauqua County

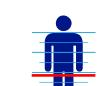
Chautauqua Opportunities, Inc.

www.chautauguaopportunities.com

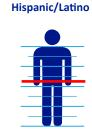
Race & **Poverty**



White



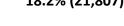
African American



18.2% (21,807)

43.8% (1,144)

50.9% (4,045)



Education & Poverty

Adult Population 25+ - 87,781



High School Diploma

35.3% (30,997)

15.4% (4,779) Living in Poverty Associate Degree

31.5% (27,610)

11.4% (3,146) Living in Poverty **Bachelors Degree** (Or higher)

21.3% (18,689)

3.6% (674) Living in Poverty



Employment & Poverty

Unemployment Rate December 2013

Median Income

\$30,167

Living Wage for 1 Adult, 1 Child Household \$41,304

Median Income w/High School Diploma \$25,664

> **Hourly Wage for** FMR, 2 BR **Apartment** \$12.90

Health & Poverty



No Health Insurance

Employed 10.5%

Unemployed



21.9%

Free/Reduced **Lunch Program**

Eligible Children 54%

Gender & Poverty





Median Income

\$18.782

51.1% Families **Female Head of Household** w/children living in Povertv

High School Diploma Only

Median **Income** \$31,755